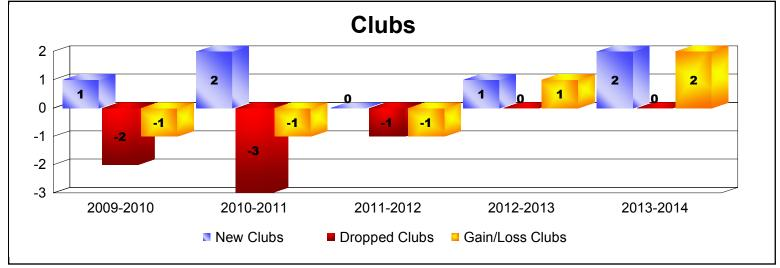
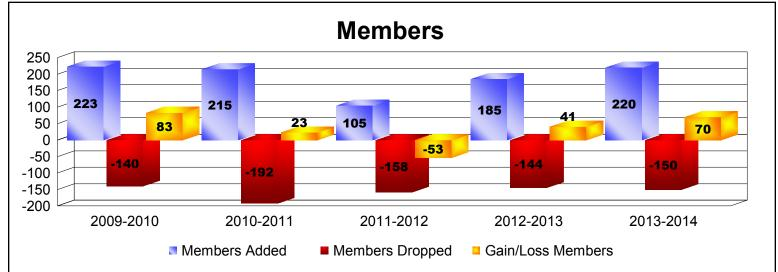
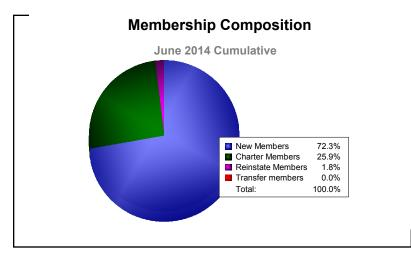
District LA 2

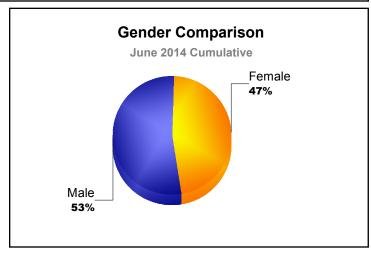
As of June 2014 Cumulative

Year	New Clubs	Dropped Clubs	Gain/ Loss Clubs	New Members	Charter Members	Reinstate Members	Transfer Members	Total Member Added	Total Members Dropped	Gain/ Loss Members
2009-2010	1	-2	-1	178	36	6	3	223	-140	83
2010-2011	2	-3	-1	149	58	5	3	215	-192	23
2011-2012	0	-1	-1	86	6	11	2	105	-158	-53
2012-2013	1	0	1	133	22	28	2	185	-144	41
2013-2014	2	0	2	159	57	4	0	220	-150	70
Average	1	-1	0	141	36	11	2	190	-157	33









MBR0065 Page 1 of 1 9/2/2014 12:29:11PM